iPass Quick Guide: MA Gender Identification - Non-Binary Option



Gender - DOE009 Now Available on Student Screens

Massachusetts sites now display the Gender – DOE009 field (Male, Female, Non-Binary) on student related screens.

Student Profile

This screen now displays both the original Male/Female selections and the Gender – DOE009 field.

Biographical System > Add/Modify Student or Find Any Student > Student Profile



View Only Access

The view only Student Data screen now displays the Gender – DOE009 field only.

View Only Access > Select Student to View > Student Data





iPass Quick Guide: MA Gender Identification - Non-Binary Option



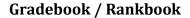
Enter Period Attendance

The Student Count at the bottom of the Enter Period Attendance screen now displays the total student count based on the Gender – DOE009 field.

NOTE: With iPass Student Gender Totals display in order from largest count to lowest count so it can vary course-to-course.

Attendance System > Enter Period Attendance

My Attendance Preferences						
Date: 06/08/2018						
						S
Is this attendance complete?: Yes ▼						
Student	Nam Click To Class Atte	See Ro	om	Grade	Today's Attendance	Attendance
1400296	Test, St	udent 3:	19	10	Present	Present
1408478				10	Present	Present
1408479				10	Present	Present
1282645		23	37	10	Present	Present
Male: Female: Non-Binary: Total:	1 1					



Student Counts

The Student Count at the bottom of the Gradebook/Rankbook Class Roster screens now display the Total Enrolled based on the Gender – DOE009 field.

My Courses > Gradebook Interface:



iTeacher > Add/Modify Rankbook Interface:



Page 2 of 4

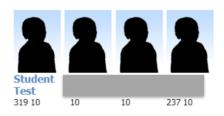


iPass Quick Guide: MA Gender Identification – Non-Binary Option



Seating Chart

The Student Count at the bottom of the Seating Chart screen now displays the Total Students based on the Gender – DOE009 field.



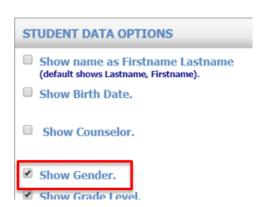



Show Gender

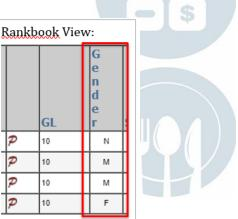
When the box for Show Gender is checked off under Student Data Options the Gender column now displays the letter M (Male), F (Female) or N (Non-Binary) based on the Gender – DOE009 field.

My Courses > Gradebook > Settings > Preferences > Student Data Options, or

iTeacher > Add/Modify Rankbook > Settings > Rankbook Parameters > Student Data Options







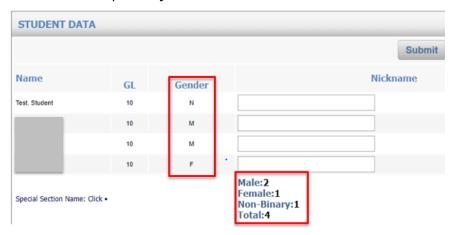
Custom Data (Nickname)

The Custom Data (Nickname) screen now displays the letter M (Male), F (Female) or N (Non-Binary) in the Gender column and total Student Count based on the Gender – DOE009 field.

iPass Quick Guide: MA Gender Identification - Non-Binary Option



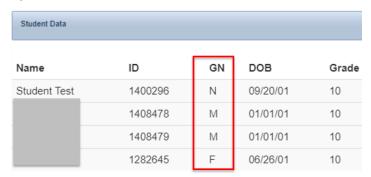
My Courses > Gradebook > Data > Custom Data, or iTeacher > Add/Modify Rankbook > Custom Data



Gradebook Student Data Sheet

The Gradebook Student Data Sheet now displays the letters M (Male), F (Female) or N (Non-Binary) based on the Gender – DOE009 field value.

My Courses > Gradebook > Data > Student Data Sheet



Lookup Behavior Referral

The iTeacher Lookup Behavior Referral screen now displays the Student Counts based on the Gender – DOE009 field.



Page 4 of 4